



DATA ANALYTICS HARNESS THE POWER OF DATA THROUGH REAL-TIME REPORTING

WWW.HX-PCN.COM



DATA ANALYTICS

We harness the power of technology & data available from our ANPR cameras – we want to share this with you by giving you access to a unique portal which can be branded with your logos/colours.

We call it real-time data as a service. The retailer portal gives you access to live and historic data and allows you and your tenants to make data-led business decisions when it matters.



Live data on occupancy, unique visits, repeat visits and car park optimisation



Live data comparing car park activity today, yesterday and the week before, by the minute, from a single page



Full suite of reporting on historic data weekly, monthly & yearly



Live data on parking durations & occupancy trends including arrival/departure patterns



Vehicle make & model information to determine affluency to help managing agents in filling vacant premises





The system will also work out how much it will cost you to become carbon neutral

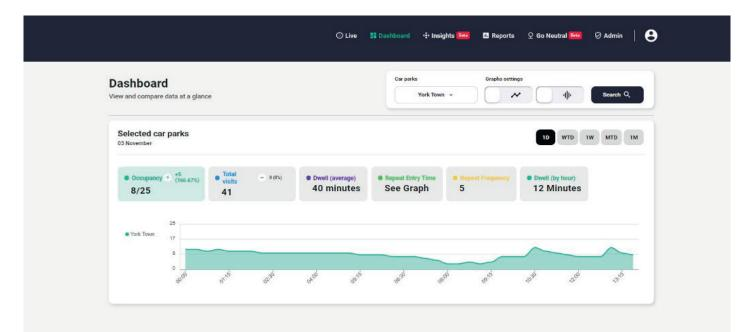


Set up notifications when specific vehicles enter your car park

DASHBOARD



The dashboard gives you an overview of the main characteristics of your site.



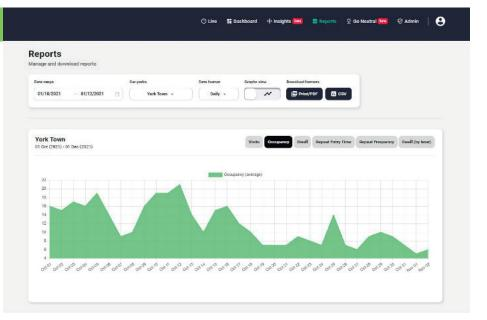
BASIC INSIGHTS PACKAGE

오 Go Neutral 💷 🛛 Admin | 😩

The following data will be provided free of charge to you, per site, on a monthly basis. You will have your very own unique portal to access this data at any time.

OCCUPANCY:

This shows the occupancy of your site historically and within 5 minutes real-time.

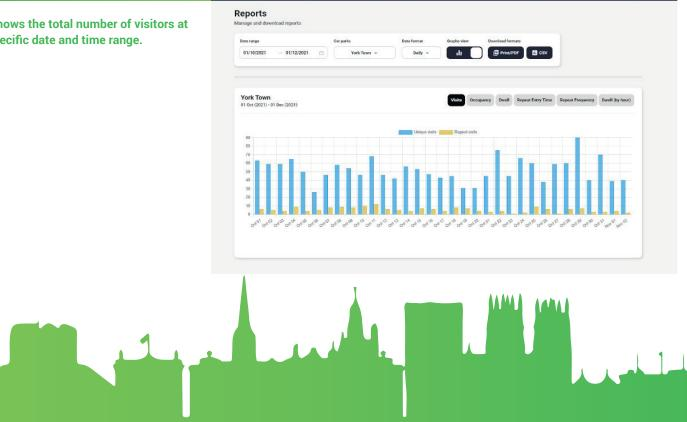


🔾 Live 🔡 De

and i -ê: Ins

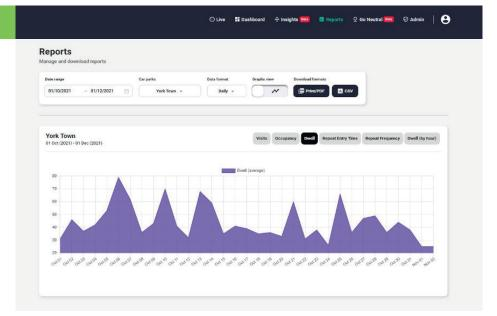
TOTAL VISITS:

This shows the total number of visitors at any specific date and time range.



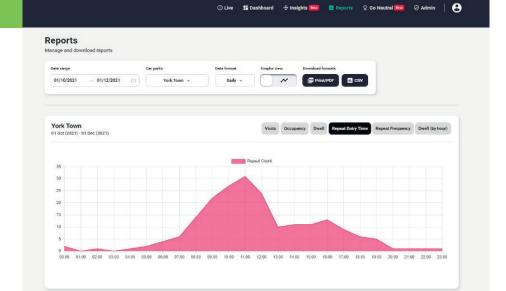
DWELL TIME:

You can review the average dwell time historically within specific date ranges to see when your site is at its busiest.



REPEAT ENTRY TIME:

This shows the most popular times for repeat visits.

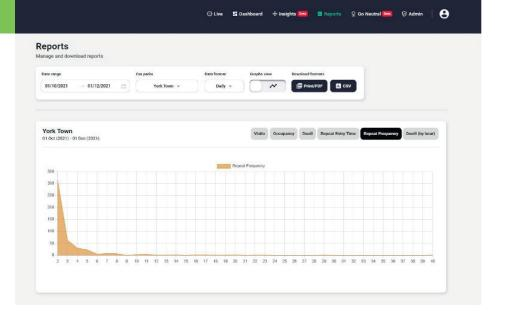






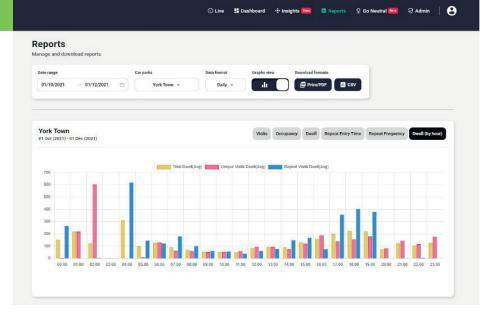
REPEAT FREQUENCY:

Review the frequency of repeat customers/users to your site.



DWELL TIME BY HOUR

Review the average dwell time by the hour through a specific day.





GO NEUTRAL PACKAGE

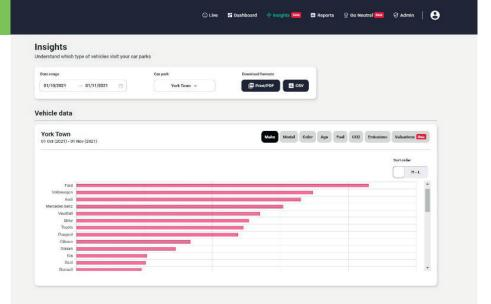
This package gives you an in-depth look into extensive vehicle data, your site's carbon footprint and how much it will cost you to offset that carbon footprint, working in collaboration with a number of government-led incentives. This is is addition to the basic insights reporting.

"We have partnered with service providers who offer government-backed carbon offsetting programmes. We use an extraction of the ISO 14064 and GHG Emissions Protocol Accounting Standards to calculate the correct level carbon emission. The GHG Protocol refers to a family of greenhouse gas accounting and reporting standards and guidelines. It launched in 2001 with the ground breaking Corporate Accounting and Reporting Standard. Each is rigorously developed by global multi-stakeholder partnerships of businesses, NGOs, governments and other bodies, convened by the World Resources Institute and the World Business Council for Sustainable Development.

All projects invested in are certified to the highest standards, all the carbon offsetting projects that we support are regulated through the Verra - Verified Carbon Standard (VCS), the Gold Standard - Voluntary Emission Reductions (VER) and the United Nations - Certified Emission Reductions (CER) programmes. As the three largest, and most regulated carbon offsetting standards in the world - this ensures the measurements, and tonnes of CO²e offset are accurate, and verified. We Purchase credits across a diverse range of projects, changing annually, to support as many as we can."

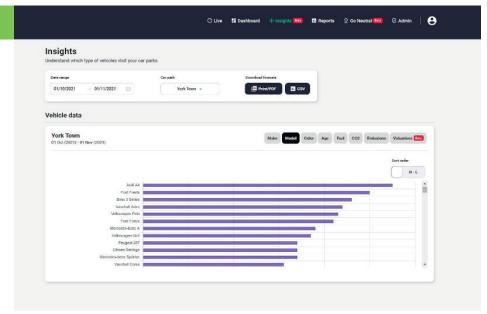
MAKE:

This shows the brand of vehicles entering your site historically.



MODEL:

A more detailed break down of the specific model of a vehicle.



COLOUR:

A historical break down of the colour of the vehicles entering your site.

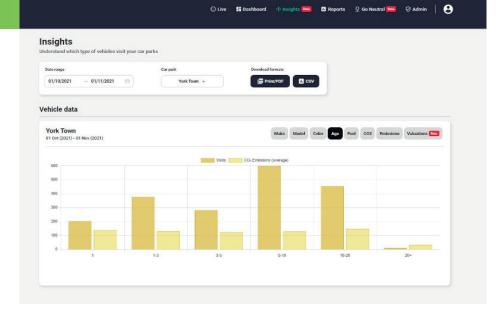
Date range 01/10/2021 - 01/11/2021			Car park				Download formats									
			York Town 👻			Print/PDF			csv							
hicle	data															
York T	Town 1021) - 01 M	Nov (2021)							Make	e Model	Color	Age	uel CO2	Emissio	na Valu	ations 🔜
															Sort	inder
															Sort	
								Ućužo							Sort	H - L
500							-	Visits							Sort	
500 450							-	Visite							Sort	
450 400								Visits							Sort	
450 400 350							-	Visits							Sort	
450 400 350 300							-	Visite							Sort	
450 400 350 300 250							-	Visite							Son	
450 400 350 300 250 200								Vielle							Sort	
450 400 350 300 250 200 150							-	Visite							Sort	
450 400 350 250 250 150 160								Visite							Sort	
450 400 350 300 250 200 150								Visite							Sort	

🔿 Live 🚦 Dashboard 🕂 Insights 🚥 🔯 Reports 🔉 Go Neutral 🔤 🧭 Admin 📔 😔



AGE:

The historical vehicle ages on your site.




🗇 Live 🚦 Dashboard

hts Bets

🖪 Reports 🔉 Go Neutral 🚥 🥥 Admin 📔 😩

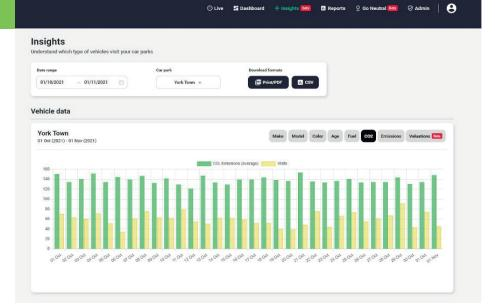
FUEL:





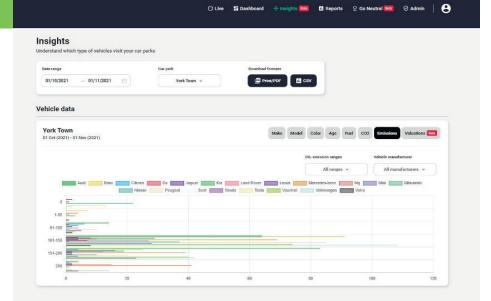
CO₂:

Average CO₂ emissions vs number of visits.



EMISSIONS

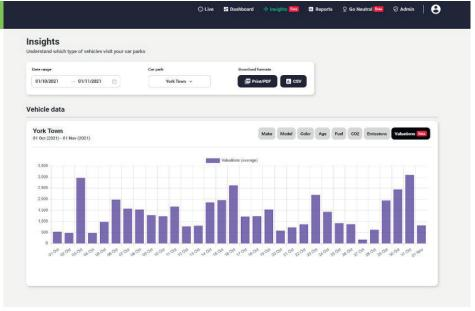
Emissions by brand.





VALUATIONS:

This will show the average value of vehicles historically.



GO NEUTRAL:

This reporting section will assist you in reaching carbon neutrality on your car park. It works out the cost to off set your emissions using one of the partnerships listed earlier on in this document. This is achieved due to the emissions data generated.

					🕂 Insights 📴	🖪 Reports 🛛 9 Go	o Neutral Bia	⊘ Admin
Neutral Itand overall co2 emis	isions(tCO²e) from your	car park and cost rec	uired for offset	ting co2(£GBP)				Layout
ulate & Offset						About Project	t 1 Project 2	Calculate & Offset
ata Across All Si atal tCO*e Usage	les							
Current Month Last Month 0.34 2.90				Annually 9.38			etime 62	
ost For Offsetting tCO	0ªe Usage							
Current Month £6.16				Anual	, 8.78		etime 173.09	
a For Individual Site								
ite	Total tCO ² e Usage			Cost For Offsettin	g tCOre Usage			
	Current Month	Last Month	Anually	Lifetime	Current Month	Last Month	Anually	Lifetime
	Current Month		Andany	creame	Current Month	Cast Month	,	
are Fun Park	0.00	0.05	0.66	0.66	£0.00	£0.90	£11.91	£11.91
are Fun Park ulford Road								£11.91 £107.67
	0.00	0.05	0.66	0.66	£0.00	£0.90	£11.91	
ulford Road	0.00	0.05	0.66	0.66	£0.00 £4.93	£0.90 £43.81	£11.91 £107.67	£107.67



GO NEUTRAL PACKAGE COSTINGS:

As with the Basic Insights Package, you will receive your very own login to a personalised portal. This will give you access to both the Basics Package plus the Go Neutral package. The cost for the Go Neutral package is £495.00 plus VAT per month, with a 12 month minimum commitment. This will be invoiced to you monthly.

I am sure you will agree that data is invaluable, especially when it can outlay the personality of your car park. The addition of the Go Neutral offsetting feature is something very close to our hearts as we have a huge focus on sustainable ANPR systems, reducing energy use via solar and hybrid technology.

If you would like to consider either of the above packages and book an online demo of the system, please feel free to contact me at any time.

AR Thompson

Alex Thompson Director of Operations and Business Development 07514 838996 alex.thompson@hx-pcn.com

OUR ACCREDITATIONS



PC

HX are fully certified to ISO:9001, a quality management system that ensures we have clear processes and communication structures in place throughout the company. This demonstrates that customer satisfaction is at the core of our business.

The International Parking Community is a progressive DVLA Accredited Trade Association (ATA). All parking operators must be accredited by an ATA and adhere to their Code of Practice. This allows us to access keeper details from the DVLA database.



Safecontractor is the UK's leading health and safety accreditation. Having this accreditation illustrates our commitment to reducing risk, keeping up with legislation and going above and beyond to ensure the safety of our staff and the work we carry out on site.



The BPA is a not-for-profit organisation working with their members and stakeholders to support communities and improve compliance by those managing and using parking facilities. They also encourage fairness to achieve our vision of excellence in parking for all.

We are a Living Wage Employer

approach to business. Our staff, and investing in them, are part of the long-term vision for HX. Fair wages and a positive working environment shine through to customers when partnering with us."

Our MD says "Introducing the Living Wage was the right thing to for HX; it aligns with our fair and ethical



Safety Schemes in Procurement is the mutual recognition scheme for occupational health and safety standards. SSIP facilitates mutual recognition between health and safety pre-qualification schemes saving time, effort, and cost of multiple certifications.



The Independent Appeals Service is an alternate dispute resolution. If drivers feel we have incorrectly issued a PCN, and had their internal appeal declined, they can escalate their appeal to an independent adjudicator. This removes any bias they believe may be present, although all appeals are investigated fairly and on an individual basis.



Avetta is contractor management services, ensuring compliance to health and safety standards. When you hire a contractor, you want to know they have the qualifications you need—the experience, the workforce, the certifications. Being accredited by Avetta provides further evidence of our commitment to the health and safety of our people, processes and the work we provide.

Constructionline ensures we can provide the highest quality work to our clients, having secured accreditation through our stringent standards and processes when it comes to health and safety.

HX CAR PARK MANAGEMENT LTD



As a corporate member of Disabled Motoring UK (DMUK), we can clearly demonstrate to our clients that we are committed to people with disabilities, seeking to impact positively on their lives and willing to strive towards an ethical way of providing services in the car parks we manage.

PCN

60